

MANAGEMENT DIRECTIVE (MD) - 715 STATE OF THE AGENCY FISCAL YEAR 2016

Presented by: Mr. Kenneth M. Bailey Director, Civil Rights Office

As of: February 7, 2017

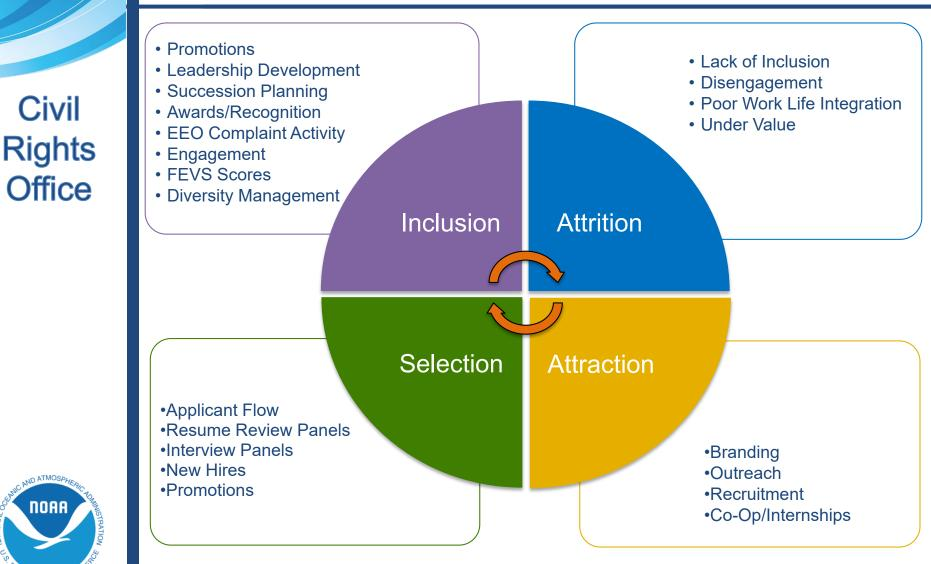
Discussion Points



- MD-715 Overview
- Model Workplace Scorecard
- Workforce Snapshot
- EEO Complaints Activity
- State of Agency Snapshot
- Next Steps



Affirmative Employment Program Evaluation



NOAA

RTMENT OF

3

Six Essential Elements of a Model Workplace



- Integration of EEO into the agency's strategic mission
- Management and program accountability
- Proactive prevention of unlawful discrimination
- Efficiency
- Responsiveness and legal compliance



FY16 Model Workplace Scorecard



Element	C	hecklist Catego	ory	2	2015		2016
A 8 of 19		trated Commiti gency Leaders			53		42
B 25 of 31		on of EEO into Strategic Missi	-		97		81
C 4 of 10		Management and Program Accountability			100		40
D 1 of 10	Pr	Proactive Prevention			90		10
E of 32	Efficiency				97		88
F of 19		Responsiveness and Legal Compliance			100		100
	KEY	0-74	75-89		90-10	0	F

Key Terms and Definitions

Acronym	Term
CLF	Civilian Labor Force
OCLF	Occupational Civilian Labor Force
Ļ	Participation is 0.5% or more below in the workforce
1	Participation is 0.5% or more above in the workforce

- Civilian Labor Force (CLF): U.S. citizens, persons 16 years of age and over (except those in the armed forces), and non-felons who are employed or are unemployed and seeking work.
- Occupational Civilian Labor Force: Reflects civilian labor force by specific occupation/career series.



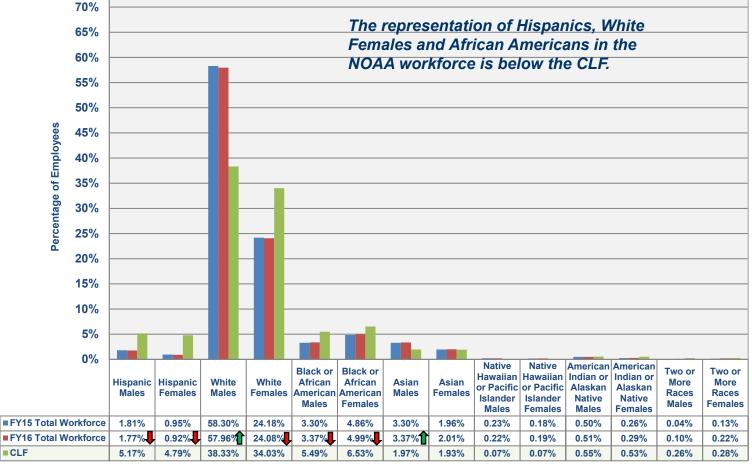
FY16 NOAA Total Workforce Distribution

Civil Rights Office

ND ATMOSP

NOAA

ARTMENT OF



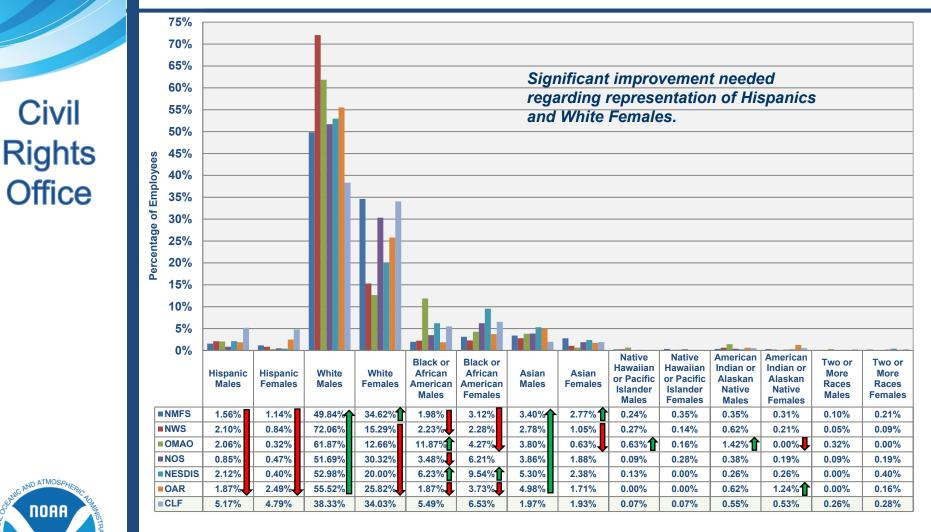
Total Participation: 11,439

(Data collected from National Finance Center Reporting System - Table A1)



75%

FY16 NOAA Line Offices Workforce Distribution

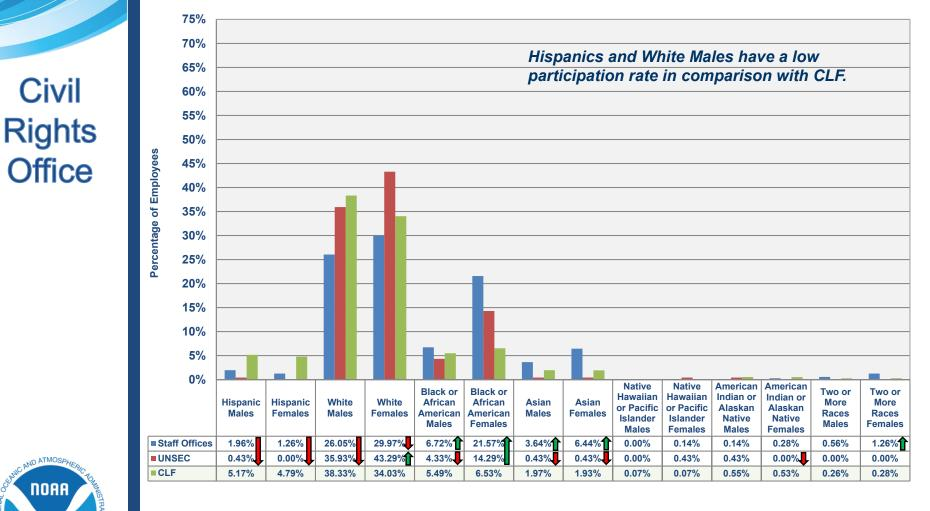


Total Participation: 10,363

ARTMENT OF

(Data collected from National Finance Center Reporting System - Table A2)

FY16 NOAA Staff Offices & UNSEC Workforce Distribution

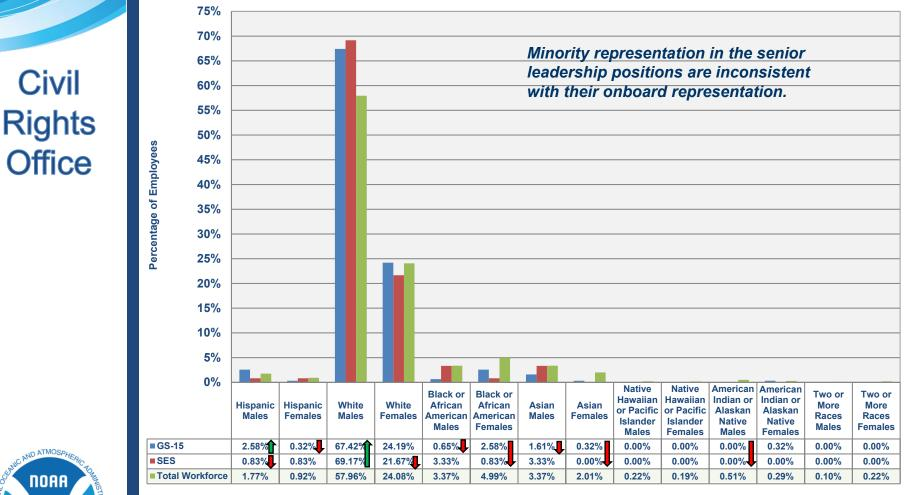


Total Participation: 945

(Data collected from National Finance Center Reporting System - Table A2)

ARTMENT OF

FY16 NOAA Senior Leadership Workforce Distribution



Total Participation: 430

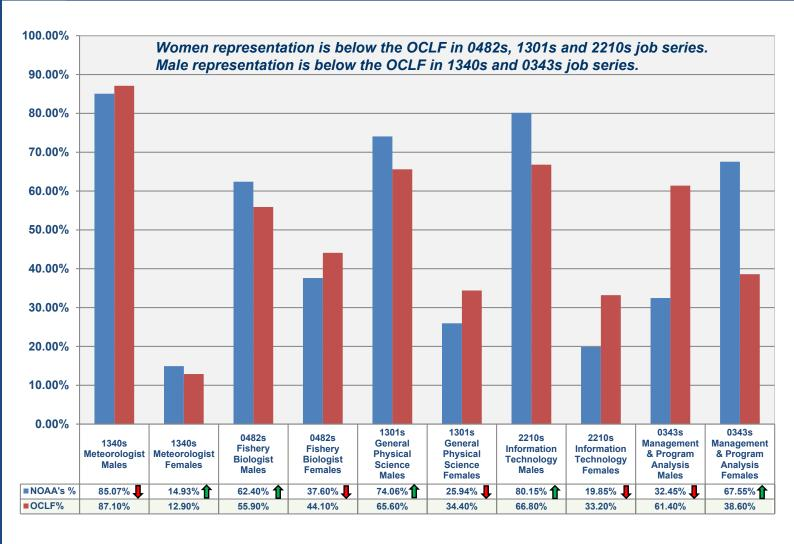
(Data collected from National Finance Center Reporting System - Table A4)

ARTMENT OF

Major Occupations by Gender

Civil Rights Office





(Data collected from National Finance Center Reporting System - Table A6)

Workforce Distribution by Disability

7.95% of the workforce is comprised of Individuals with Disabilities. 0.72% of the workforce is comprised of Individuals with Targeted Disabilities, 1.28% below the 2% federal goal established by the EEOC.

		Fiscal Year 2015			Fiscal Year 2016			
Component		Workforce	Disability	Targeted Disability	Workforce	Disability	Targeted Disability	
Federal Goal				2.00%			2.00%	
Total	#	11413	818	76	11308	899	81	
Total	%		7.17%	0.67%		7.95%	0.72%	
UNSEC	#	229	11	1	231	13	1	
UNSEC	%		4.80%	0.44%		5.63%	0.43%	
Staff Offices	#	701	71	11	713	80	12	
Stan Onices	%		10.13%	1.57%		11.22%	1.68%	
ΟΜΑΟ	#	625	57	3	632	59	3	
OWIAO	%		9.12%	0.48%		9.34%	0.47%	
NOS	#	1080	55	5	1062	67	6	
NUS	%		5.09%	0.46%		6.31%	0.56%	
	#	4448	363	27	4388	392	29	
NWS	%		8.16%	0.61%		8.93%	0.66%	
NMFS	#	2914	158	17	2883	181	18	
NIVIFS	%		5.42%	0.58%		6.28%	0.62%	
NESDIS	#	764	64	10	755	63	9	
NESDIS	%		8.38%	1.31%		8.34%	1.19%	
OAR	#	643	38	2	643	44	3	
UAR	%		5.91%	0.31%		6.84%	0.47%	
Other	#	9	1	0	1	0	0	
	%		11.11%	0.00%		0.00%	0.00%	



FY16 Hiring & Separations

- Women's hiring percentage is 9.71% lower than the CLF (Women hires 38.45% vs CLF 48.16%)
- Women separation is 7% above their total hires (Women separations 243 vs hires 228)
- Women are hired at a percentage that is 23.10% lower than the hiring percentage for males (Women hires 38.45% vs Males hires 61.55%)



EEO Complaint Activity



EEO Complaint Trends	FY 2015	FY 2016
Pre-Complaint Counseling	60	76
% of Timely Pre-Complaints	92	89
Formal Complaints	38	50
Alternate Dispute Resolution (ADR) Elections	10	21
ADR Settlements	0	0
Settlements (Pre-complaint & Formal)	22	14
Top Bases	Reprisal, Sex, Disability, Race	Reprisal, Age, Race, Disability, Sex,
Top Issues	Harassment (non- sexual); Eval./Appraisal; Assignment of Duties, Terms./Cond.	Harassment (non- sexual); Eval./Appraisal; Assignment of Duties, Terms./Cond.

State of the Agency Overview

	Strengths	Challenges	
•	EEO & Diversity/Inclusion policies and procedures are routinely established and publicized	 Hispanics total workforce is 2.68%; lower than the CLF of 9.96% 	
•	Established the Diversity & Inclusion Management Advisory Council and authored the Diversity & Inclusion	 Women in the total workforce is 32.70% lower than the Civilian Labor Force (CLF) of 48.14%);
•	Strategic Plan Presented training on pertinent EEO topics, including Unconscious Bias,	• Women at the GS-13 and above grades is 19.36%; lower than the CLF for total Women of 32.70%	3
	Reasonable Accommodations	 The rate of individuals with targeted disabilities is 0.73%; well below the 2% Federal goal 	
		• EEOC identified a possible glass ceiling blocked pipeline, and glass wall barrier for African American and Asian females in the 0482 and 1301 series	



Civil Rights Office



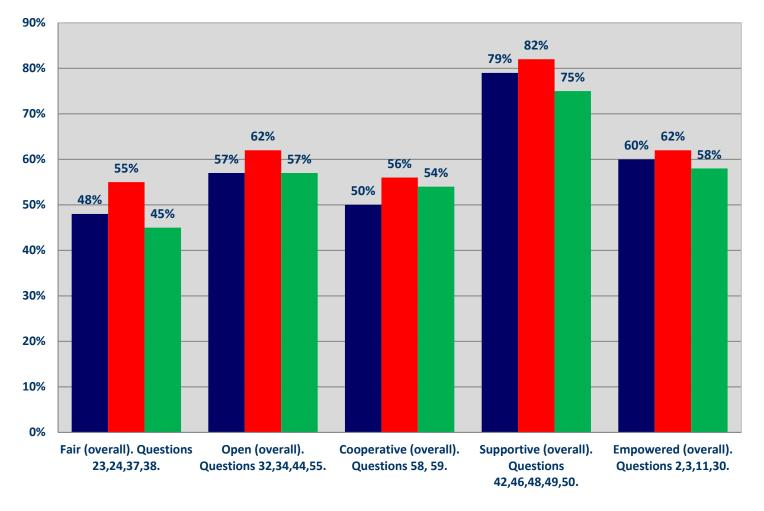
Plan to Eliminate Barriers and Deficiencies

- Conduct barrier analysis relating to identified triggers for Hispanics, Women, and Individuals with Targeted Disabilities
- Work with Workforce Management Office to assist with correcting Part G checklist deficiencies
- Identify tracking mechanisms and strategies to improve processing timeframes for EEO counseling
- Assist LO/SOs with developing strategies to overcome any identified barriers

FY16 FEVS Inclusion Index - Positive Responses

Civil Rights Office





■ NOAA DOC

Government-wide



